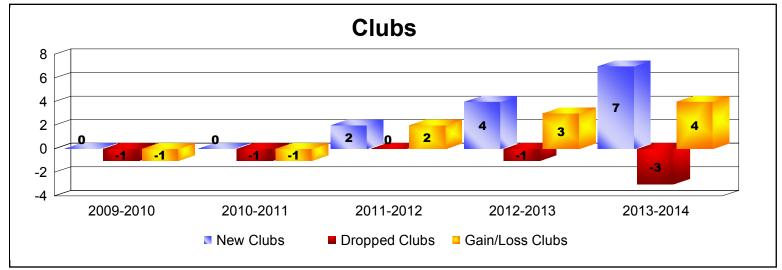
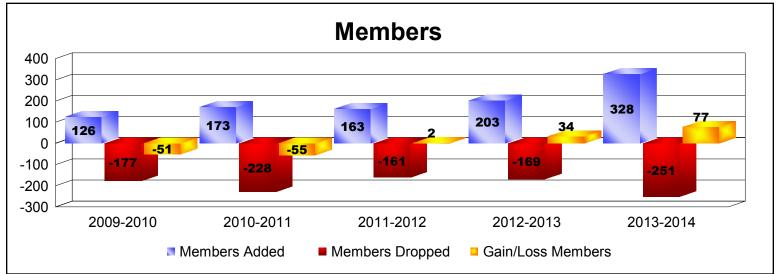
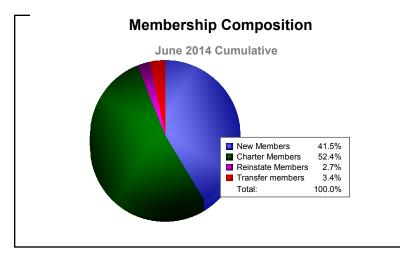
District 2 X2

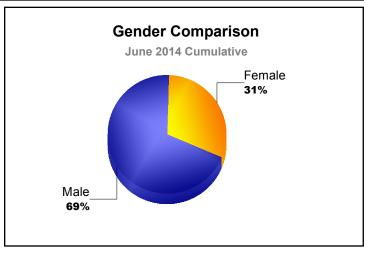
As of June 2014 Cumulative

Year	New Clubs	Dropped Clubs	Gain/ Loss Clubs	New Members	Charter Members	Reinstate Members	Transfer Members	Total Member Added	Total Members Dropped	Gain/ Loss Members
2009-2010	0	-1	-1	119	0	3	4	126	-177	-51
2010-2011	0	-1	-1	101	0	67	5	173	-228	-55
2011-2012	2	0	2	96	54	8	5	163	-161	2
2012-2013	4	-1	3	92	97	6	8	203	-169	34
2013-2014	7	-3	4	136	172	9	11	328	-251	77
Average	3	-1	1	109	65	19	7	199	-197	1









MBR0065 Page 1 of 1 9/2/2014 12:31:53PM